

KEY FEATURES



Excellent Cells Efficiency

MBB technology reduce the distance between busbars and finger grid line which is benefit to power increase.



Anti PID

Ensured PID resistance through the quality control of cell manufacturing process and raw materials.



TIER 1

Global, Tier 1 bankable brand, with independently certified advanced automated manufacturing.



Better Weak Illumination Response

More power output in weak light condition, such as haze, cloudy, and early morning.



Adapt To Harsh Outdoor Environment

Resistant to harsh environments such as salt, ammonia, sand, high temperature and high humidity environment.




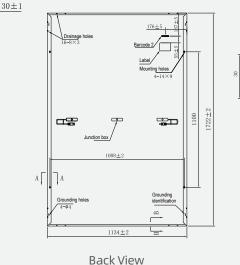
Excellent Quality Managerment System

Warranted reliability and stringent quality assurances well beyond certified requirements.



DIMENSIONS OF PV MODULE(mm)





Front View

*Remark: customized frame color and cable length available upon request

ELECTRICAL CHARACTERISTICS | STC*

MECHANICAL DATA

Nominal Power Watt Pmax(W)*	390	395	400	405	410	415	Solar cells	Mono PERC
Maximum Power Voltage Vmp(V)	30.50	30.70	30.90	31.10	31.30	31.50	Cells orientation	108 (6×18)
Maximum Power Current Imp(A)	12.79	12.87	12.95	13.03	13.10	13.18	Module dimension	1722 ×1134×30 mm (With Frame)
Open Circuit Voltage Voc(V)	36.70	36.90	37.10	37.30	37.50	37.70	Weight	20.5±1.0 kg
Short Circuit Current Isc(A)	13.56	13.63	13.70	13.77	13.84	13.91	Glass	3.2mm, High Transmission, AR Coated Tempered Glass
Module Efficiency (%)	19.97	20.23	20.48	20.74	21.00	21.25	Junction box	IP 68, 3 diodes
*The data above is for reference only and the actual data is in accordance with the pratical testing *STC (Standard Test Condition): Irradiance 1000W/m². Module Temperature 25±2°C. AM 1.5					esting	Cables	4 mm² ,350 mm (With Connectors)	

Connectors*

*STC (Standard Test Condition): Irradiance 1000W/m², Module Temperature 25±2°C, AM 1.5 *Measuring uncertainity: ±3%, all the electrical characteristics such as Power, Im, Vm and FF are within ±3% tolerance.

ELECTRICAL CHARACTERISTICS | NMOT

Maximum Power Pmax(Wp)	291.50	295.20	299.00	302.70	306.30	310.10	
Maximum Power Voltage Vmpp(V)	28.30	28.50	28.70	28.90	29.10	29.30	
Maximum Power Current Impp(A)	10.29	10.35	10.41	10.47	10.53	10.59	
Open Circuit Voltage Voc(V)	34.30	34.50	34.70	34.80	35.00	35.20	
Short Circuit Current Isc(A)	10.95	11.01	11.06	11.12	11.18	11.23	
*NMOT:Irradiance 800W/m ² .Ambient Temperature 20°C.AM 1.5.Wind Speed 1m/s							

TEMPERATURE RATINGS		WORKING CONDITIONS	
NMOT	44°C ±2°C	Maximum system voltage	1500 V DC
Temperature coefficient of Pmax	-0.35%/°C	Operating temperature	-40°C~+85°C
Temperature coefficient of Voc	-0.29%/°C	Maximum series fuse	25 A
Temperature coefficient of Isc	0.05%/°C	Front Side Maximum Static Loading	Up to 5400 Pa

Rear Side Maximum Static Loading Up to 2400 Pa

nark:Do not connect Fuse in Combiner Box with two or more strings in parallel connection

Remark:Electrical data in this catalog do not refer to a single module and they are not part of the offer.

MC4-compatible

*Please refer to regional datasheet for specified connecto

They only serve for comparison among different module types.

*Caution:Please be kindly advised that PV modules should be handled and installed by qualified people who have professional skills and please carefully read the safety and installation instructions before using our PV modules.

PACKAGING CONFIGURATION*

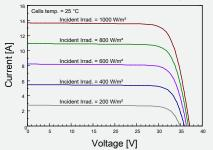
Piece/Box	36
Piece/Container(40'HQ)	936

*Customized packaging is available upon request.

🖗 Add : 1#, Zhixi Industrial Zone, JintanJiangsu 213251, P.R. China 🛛 🖕 Tel: +86 519 6822 0233 🛛 🖂 E-mail: info@znshinesolar.com

Note: Specifications included in this datasheet are subject to change without notice.ZNSHINE reserves the right of final interpretation © ZNSHINE SOLAR 2022 | Version: ZXM7-SH108 2208.E No special undertaking or warranty for the suitability of special purpose or being installed in extraordinary surroundings is granted unless as otherwise specifically committed by manufacturer in contract document

I-V CURVES OF PV MODULE(400W)



P-V CURVES OF PV MODULE(400W)

